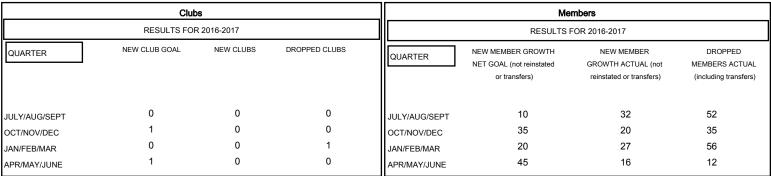


## MONTHLY MEMBERSHIP PROGRESS REPORT

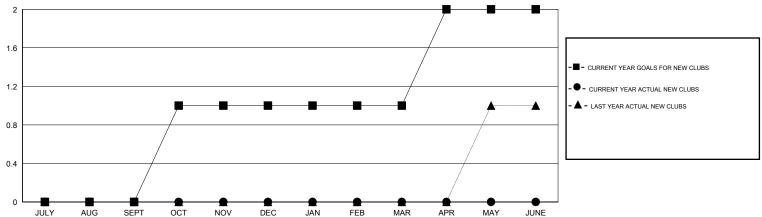
District 26 M1

Results as of: 5/31/2017

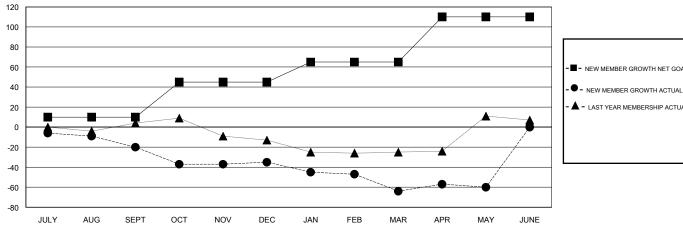
HAL GRIFFIN **LOCATION MISSOURI GMT CA** 







## GOALS AND ACTUAL MEMBERS CUMULATIVE



-	NEW MEMBER GROWTH NET GOAL

- LAST YEAR MEMBERSHIP ACTUAL

DROPPED CLUBS: 1	
DROPPED MEMBERS	
DECEASED	19
CLUB CANCELLED	12
OTHER	124
TOTAL	155

26 CLUBS OF 42 ADDED 1 OR MORE	
NEW MEMBERS	

GENDER DISTRIBUTION				
MALE	869 (76.43%)			

268 (23.57%) **FEMALE** 

CLICK HERE FOR CUMULATIVE MEMBERSHIP DATA

138 TOTAL FAMILY UNIT MEMBERS 70 FAMILY MEMBERS PAYING HALF DUES